XCL Series High Resolution Cameras















XCL-5005CR

XCL-U1000

XCL-U1000C

XCL-U100



XCL-5005 XCL-5005CR XCL-U1000 XCL-U1000C **XCL-U100**



All the cameras in this series conform to the Camera Link standard. Joining the popular XCL High Resolution Series is the extremely compact XCL-U100.

This new camera boasts high-resolution images of UXGA resolution, similar to the existing XCL-U1000/U1000C cameras.

However, the XCL-U100 and the XCL-5005/5005CR cameras are PoCL*-capable, providing users with single-cable operation. The XCL Series delivers outstanding functionality and excellent picture quality, bringing a new level of power and effectiveness to industrial applications.

* PoCL (Power over Camera Link)

able 1: High-Resolution Image Capture

	XCL-5005	XCL-5005 CR	XCL-U1000	XCL-U1000C	XCL-U100
Image Device	2/3 type Progressive Scan IT CCD		1/1.8 type Progressive Scan IT CCD		
Cell Size	3.45 x 3.45 μm		4.4 x 4.4 µm		
Standard Picture Size (H x V)	2,448 x 2,050		1,600 x 1,200		
Frame Rate	15 fps				
Resolution Depth	8-, 10-, 12-bit B/W	8-, 10-, 12-bit Raw Colour 24-bit RGB Colour	10-bit B/W	24-bit RGB Colour	8-, 10-, 12-bit B/W

able 2: Supports Camera Link Standard

	XCL-5005	XCL-5005 CR	XCL-U1000	XCL-U1000C	XCL-U100
Interface	PoCL/ Standard Camera Link (Switchable)		Standard Camera Link		PoCL/ Standard Camera Link (Switchable)
Configuration	Base				
Output Data Clock	80 MHz (1 tap), 40 MHz (2 tap) 80 MHz (1 tap), 40 MHz (2 tap) 36 MHz (1 tap) Colour Only)				

able 3: Hardware Processing

XCL-5005	XCL-5005 CR	XCL-U1000	XCL-U1000C	XCL-U100
Digital Pedestal Digital Gain Detail 3x3 Filter Gamma Correction Binarisation Built-in Test Pattern Mirror Image	Digital Pedestal Pixel Gain RGB Conversion White Balance Gamma Correction Built-in Test Pattern	Detail Gamma Correction Binarisation Built-in Test Pattern	White Balance Matrix Detail Gamma Correction Binarisation Built-in Test Pattern	3x3 Filter Gamma Correction Binarisation Built-in Test Pattern



Other Features

- C mount lens
- External trigger
- Binning function (B/W mode only)
- Built-in test pattern

- High Resolution Image Capture
- Supports Camera Link Standard
- Partial Scan Function
- Hardware Processing
- Compact and Lightweight
- Monitor Output

High Resolution Image Capture

The XCL-5005/5005CR incorporates Sony's ultra-high 5 megapixel resolution CCD, offering incredibly detailed images at 15 frames per second. The XCL-U100 and XCL-U1000/U1000C cameras are equipped with a 1/1.8 type progressive scan IT CCD that provides UXGA resolution, which is ideally suited for a variety of industrial applications requiring high-quality images Please refer to table 1.

Supports Camera Link Standard

All cameras in the XCL High Resolution Series are equipped with the industrystandard digital Camera Link interfaces. This allows users to quickly capture high-resolution images thanks to simple connectivity with machine vision systems. The XCL-U100 and XCL-5005/5005CR are PoCL-capable, providing users with added flexibility when integrating inspection environments.

Please refer to table 2.

Partial Scan Function

If you select only a specific area of an image to be scanned, the reduced data size and increased frame rate will minimize image processing time. The XCL-U1000/ U1000C features vertical partial scanning, while the XCL-U100 and XCL-5005/5005CR support both horizontal partial scanning and vertical partial scanning to accelerate users' inspection tasks.

Hardware Processing

The XCL High Resolution Series cameras have a number of beneficial real-time hardware pre-processing functions such as a 3x3 filter, DTL filter, gammacorrection, and a binarisation mechanism that can be used to emphasise the edges of an object or to change the contrast of an image. These functions provide frame grabbers with images that are easy to process, thus minimising the load on the PC. Please refer to table 3.

Compact and Lightweight, with Low Power Consumption (XCL-U100)

The compact size of the XCL-U100 makes it ideal for space restricted environments. Plus, its low power consumption can help to reduce energy costs.

Monitor Output

The XCL-U1000/U1000C has a 15-pin D-sub connector and the camera can be connected directly to video monitors with UXGA resolution.

High Shock and Vibration Tolerance

- Vibration resistance: 10G (20 to 200 Hz)
- Shock resistance: 70G

	XCL-5005	XCL-5005CR	XCL-U1000	XCL-U1000C	XCL-U100	
Image device	2/3 type progressive scan IT CCD		1/1.8 type Progressive scan IT CCD		CD	
Standard picture size (H x V)	2,448 x 2,050 pixels (5,018,400 pixels) *		1,600 x 1,200 pixels (1,920,000 pixels)			
Cell size (H x V)	3.45 x 3	3.45 µm	4.4 x 4.4 µm			
Resolution depth	8/10/12 bits/pixel	Raw Colour: 8/10/12 bits/pixel RGB Colour: 24 bits	10 bits/pixel	RGB Colour: 24 bits	8/10/12 bits/pixel	
Lens mount			C mount			
Digital interface	PoCL (Power over Camera Link) / Standard Camera Link, Base Configuration		Standard Camera Link, Base Configuration		PoCL (Power over Camera Link)/ Standard Camera Link, Base Configuration	
Frame rate			15 fps			
Output data clock	80 MHz (1Tap)/ 40 MHz (2 Tap)	80 MHz (1Tap)/ 40 MHz (2 Tap, only Raw Colour)		36 MHz (1 Tap)		
Sensitivity	400 lx at F5.6 (0 dB)	2000 lx at F5.6 (0 dB)	400 lx at F5.6 (0 dB)	2000 lx at F8 (0 dB)	400 lx at F5.6 (0 dB)	
Minimum illumination	1 lx (GAIN +18 dB, F1.4)	8 lx (GAIN +18 dB, F1.4)	2 lx or less	4 lx or less	1 lx (GAIN +18 dB, F1.4)	
Gain control	0 to +18 dB					
White balance	-	Pre-set, Manual, One Push AWB	-	Pre-set, Manual, One Push AWB	-	
Readout mode	Normal / Binning / Partial scan	Normal / Partial scan	Normal / Binning / Partial scan	Normal / Partial scan	Normal / Binning / Partial scan	
Binning	Vertical (1 x 2)	-	Vertical (1 x 2)	-	Vertical (1 x 2)	
Partial scan	Vertical/Horizontal Vertical/Horizontal		Vertical		Vertical/Horizontal	
Shutter speed	2 to 1/10,000 s		1/15 to 1/10,000 s		2 to 1/10,000 s	
Shutter mode		External trigger shutter (Trigger start / Trigger start and exposure duration)				
Extended signal output				DVAL / EXPOSURE / GND output (selectable)		
Power requirements	DC 12 V					
Power consumption	3.8	3 W	5.5 W		2.2 W	
Dimensions (W x H x D)		57.5 mm rotruding parts)	56 x 44 x 95 mm (not including protruding parts)		29 x 29 x 30 mm (not including protruding parts)	
Mass	130 g(4.6 oz) 250 g(9 oz) 55 g(2 oz)			55 g (2 oz)		
Operating temperature	-5 to 45 °C (23 to 113 °F)					
Storage temperature	30 to 60 °C (-22 to 140 °F)					
Operating humidity	20 to 80 % (no condensation)					
Storage humidity	20 to 95% (no condensation)					
Vibration resistance	10 G (20 to 200 Hz)					
Shock resistance	70 G					
Supplied accessories	Lens mount cap, Operating instructions					

 $^{^{\}star}$ When RAW data is output, depending on the frame grabber, picture size may be reduced to 2,446 (H) x 2,048 (V).

Pin Assignment & Connectors

1. 12-pin connector

	XCL-5005/XCL-5005CR,		
Pin No.	XCL-U1000/XCL-U1000C,		
	XCL-U100		
1	DC IN (GND)		
2	DC IN		
3	GND		
4	NC		
5	GND		
6	NC		
7	NC		
8	GND		
9	NC		
10	EXPOSURE		
11	TRIGGER IN		
12	GND		

2. 6-pin connector

Pin No.	XCL-5005,
PIN NO.	XCL-5005CR
1	TDX
2	RDX
3	GND
4	NC
5	NC
6	NC

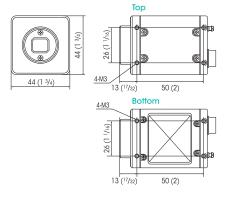
3. 26-pin connector

Pin No.	XCL-5005, XCL-5005CR	XCL-U1000, XCL-U1000C	XCL-U100		
1	POWER/INNER_	INNER_SHIELD	POWER/INNER_		
	SHIELD (GND)	(GND)	SHIELD (GND)		
2		X0- output (signal)			
3		X1- output (signal)			
4	X2- output (signal)				
5	XCLK- output(singnal)				
6	X3- output (signal)				
7	SerTC+ (signal)				
8	SerTFG- (signal)				
9	TRIG- input (signal)				
10	NC				
- 11	NC				
12	NC				
13	INNER_SHIELD (GND)				

	VOL 5005	VOL 111000				
Pin No.	XCL-5005,	XCL-U1000,	XCL-U100			
riii ivo.	XCL-5005CR	XCL-U1000C	ACL-0100			
14	11	NNER_SHIELD (GND))			
15		XO+ output (signal))			
16		X1+ output (signal))			
17		X2+ output (signal)				
18	XCLK+ output (signal)					
19	X3+ output (signal)					
20	SerTC- (signal)					
21	SerTFG+ (signal)					
22	TRIG+ input (signal)					
23	NC					
24	NC					
25	NC					
26	POWER/INNER_	INNER_SHIELD	POWER/INNER_			
20	SHIELD (GND)	(GND)	SHIELD (GND)			

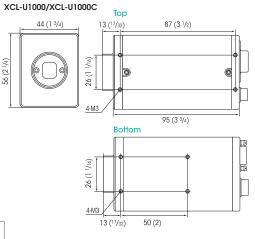
Dimensions (mm)

XCL-5005/XCL-5005CR

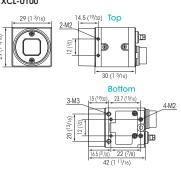




110000



XCL-U100



© 2009 Sony Electronics Inc. All rights reserved. Reproduction in whole or in part without written permission is prohibited. Design, features and specifications are subject to change without notice. All non-metric weights and measurements are approximate. Sony is a registered trademark of Sony Corporation. All other trademarks are the properties of their respective owners.